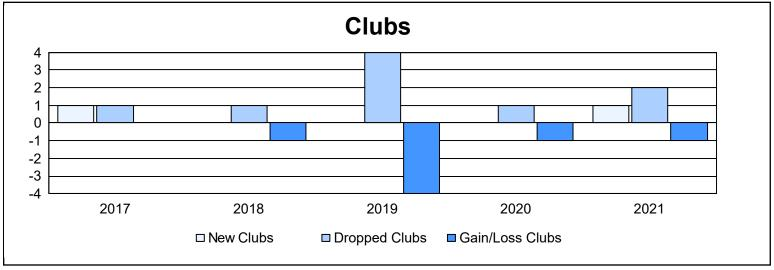
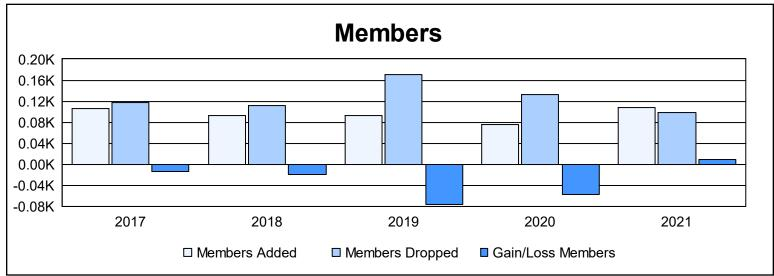
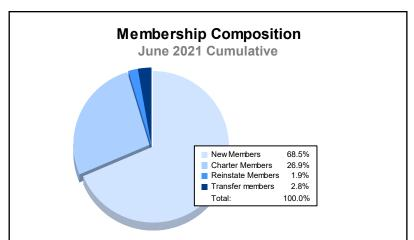
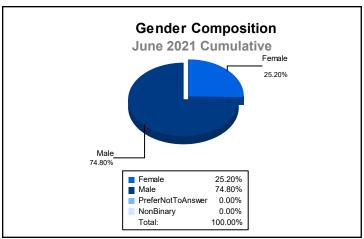
District 103IE As of June 2021 Cumulative

Year	New Clubs	Dropped Clubs	Gain/ Loss Clubs	New Members	Charter Members	Reinstate Members	Transfer Members	Total Member Added	Total Members Dropped	Gain/ Loss Members
2016-2017	1	1	0	69	21	2	13	105	118	-13
2017-2018	0	1	-1	72	0	8	13	93	112	-19
2018-2019	0	4	-4	62	1	9	21	93	170	-77
2019-2020	0	1	-1	63	1	2	10	76	133	-57
2020-2021	1	2	-1	74	29	2	3	108	99	9
Average	0	2	-1	68	10	5	12	95	126	-31









MBR0065 Page 2 of 2 5/10/2022 2:53:34AM